

ROSE PARK MAGNET MIDDLE SCHOOL

Analysis Overview

Collection Information

Date of Analysis: Circulation System: Data Integrity: # of Records: # of Holdings: Recognized Call Numbers: Average Age: Enrollment: Items per Student: 31-Aug-2015 14:11:46 generic MARC/852 holdings Good: 94.00% holdings recognized 8509 10440 9814 2001 416 23.59

School Information

ROSE PARK MAGNET MIDDLE SCHOOL 1025 9TH AVE S NASHVILLE, TN, 37203

Contact Information

Name: Phone: Phone (alt): Fax: Email: Email (alt): Robin Coutras

robin.coutras@mnps.org

Collection Analysis (by 100s)

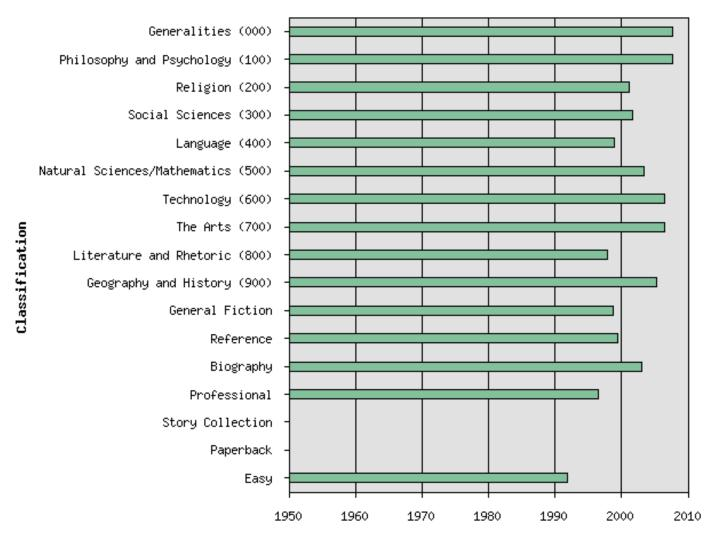
	The Hundreds Divisions	Average Age	ltems	% of Collection
000	Generalities	2008	72	0.73%
100	Philosophy and Psychology	2008	40	0.41%
200	Religion	2001	90	0.92%
300	Social Sciences	2002	487	4.96%
400	Language	1999	28	0.29%
500	Natural Sciences/Mathematics	2003	812	8.27%
600	Technology	2006	423	4.31%
700	The Arts	2006	654	6.66%
800	Literature and Rhetoric	1998	171	1.74%
900	Geography and History	2005	726	7.40%
	Hundred Divisions Totals	2004	3503	35.69%

Additional Category Listings

General Fiction	1999	4836	49.28%
Reference	1999	360	3.67%
Biography	2003	842	8.58%
Professional	1997	17	0.17%
Story Collection	n/a	0	0.00%
Paperback	n/a	0	0.00%
Easy	1992	256	2.61%
Additional Category Listings Totals	1999	6311	64.31%

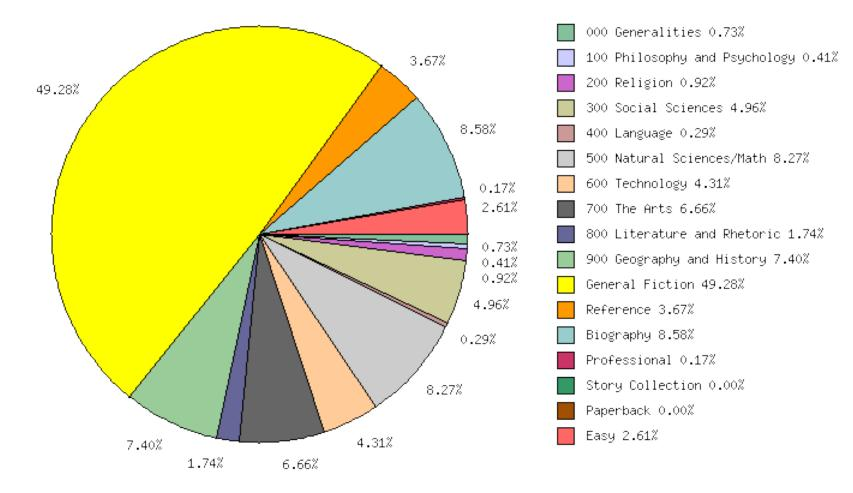
Totals	2001	9814

Collection Analysis (by 100s) - Average Age



Years

Collection Analysis (by 100s) - Main Classification Percentages



Collection Analysis (by 10s)

	The Hundreds Divisions	Average Age	Items	% of Collection
000	Generalities	2005	21	0.21%
010	Bibliography	n/a	0	0.00%
020	Library and Information Sciences	n/a	0	0.00%
030	General Encyclopedic Works	2008	50	0.51%
040	n/a	n/a	0	0.00%
050	General Serial Publications	n/a	0	0.00%
060	General Organizations and Museology	n/a	0	0.00%
070	News Media, Journalism, Publishing	2010	1	0.01%
080	General Collections	n/a	0	0.00%
090	Manuscripts and Rare Books	n/a	0	0.00%
	Generalities Totals	2008	72	0.73%
100	Philosophy and Psychology	n/a	0	0.00%
110	Metaphysics	n/a	0	0.00%
120	Epistemology, Causation, Humankind	n/a	0	0.00%
130	Paranormal Phenomena	2007	25	0.25%
140	Specific Philosophical Schools	n/a	0	0.00%
150	Psychology	2008	11	0.11%
160	Logic	2013	1	0.01%
170	Ethics	2010	3	0.03%
180	Ancient, Medieval, Oriental Philosophy	n/a	0	0.00%
190	Modern Western Philosophy	n/a	0	0.00%
	Philosophy and Psychology Totals	2008	40	0.41%
200	Religion	2003	4	0.04%
210	Philosophy and Theory of Religion	n/a	0	0.00%
220	Bible	2004	2	0.02%
230	Christianity/Christian Theology	n/a	0	0.00%
240	Christian Moral & Devotional Theology	n/a	0	0.00%
250	Christian Orders & Local Church	n/a	0	0.00%
260	Social and Ecclesiastical Theology	n/a	0	0.00%
270	History of Christianity	2002	3	0.03%
280	Christian Denominations & Sects	n/a	0	0.00%
290	Comparative and Other Religions	2001	81	0.83%
	Religion Totals	2001	90	0.92%

Collection Analysis (by 10s)

	The Hundreds Divisions	Average Age	Items	% of Collection
300	Social Sciences	2007	28	0.29%
310	Collections of General Statistics	2006	2	0.02%
320	Political Science	2007	43	0.44%
330	Economics	2010	38	0.39%
340	Law	2005	14	0.14%
350	Public Admin and Military Science	2005	14	0.14%
360	Social Problems and Services	2007	52	0.53%
370	Education	2004	16	0.16%
380	Commerce, Commun., Transportation	2009	11	0.11%
390	Customs, Etiquette, Folklore	1997	269	2.74%
	Social Sciences Totals	2002	487	4.96%
400	Language	n/a	0	0.00%
410	Linguistics	2000	4	0.04%
420	English and Old English	2000	18	0.18%
430	Germanic Languages, German	2002	1	0.01%
440	Romance Languages, French	n/a	0	0.00%
450	Italian, Romanian, Rhaeto-Romanic	n/a	0	0.00%
460	Spanish and Portuguese Languages	1992	4	0.04%
470	Italic Languages, Latin	n/a	0	0.00%
480	Hellenic Languages, Classical Greek	n/a	0	0.00%
490	Other Languages	1994	1	0.01%
	Language Totals	1999	28	0.29%
500	Natural Sciences/Mathematics	2003	97	0.99%
510	Mathematics	2004	41	0.42%
520	Astronomy and Allied Sciences	2006	70	0.71%
530	Physics	2006	99	1.01%
540	Chemistry and Allied Sciences	2002	84	0.86%
550	Earth Sciences	2002	99	1.01%
560	Paleontology, Paleozoology	2001	17	0.17%
570	Life Sciences, Biology	2004	117	1.19%
580	Plants	2002	19	0.19%
590	Animals	2003	169	1.72%
	Natural Sciences/Mathematics Totals	2003	812	8.27%

Collection Analysis (by 10s)

	The Hundreds Divisions	Average Age	Items	% of Collection
600	Technology	2003	27	0.28%
610	Medical Sciences, Medicine	2006	135	1.38%
620	Engineering and Allied Operations	2007	118	1.20%
630	Agriculture	2007	71	0.72%
640	Home Economics and Family Living	2008	39	0.40%
650	Management Auxiliary Services	2005	4	0.04%
660	Chemical Engineering	2009	18	0.18%
670	Manufacturing	2011	4	0.04%
680	Manufacture for Specific Uses	2010	4	0.04%
690	Buildings	2000	3	0.03%
	Technology Totals	2006	423	4.31%
700	The Arts	2003	15	0.15%
710	Civic and Landscape Art	n/a	0	0.00%
720	Architecture	1998	14	0.14%
730	Plastic Arts, Sculpture	2004	28	0.29%
740	Drawing and Decorative Arts	2008	300	3.06%
750	Painting and Paintings	2005	7	0.07%
760	Graphic Arts, Print Making	2000	2	0.02%
770	Photography and Photographs	2011	4	0.04%
780	Music	2004	44	0.45%
790	Recreational and Performing Arts	2006	240	2.45%
	The Arts Totals	2006	654	6.66%
800	Literature and Rhetoric	1999	38	0.39%
810	American Literature in English	1998	117	1.19%
820	English and Old English Literatures	1995	13	0.13%
830	Literatures of Germanic Languages	n/a	0	0.00%
840	Literatures of Romance Languages	2003	1	0.01%
850	Italian, Romanian, Rhaeto-Romanic	n/a	0	0.00%
860	Spanish and Portuguese Literatures	n/a	0	0.00%
870	Italic Literatures, Latin	n/a	0	0.00%
880	Hellenic Literatures, Classical Greek	2000	1	0.01%
890	Literatures of Other Languages	1989	1	0.01%
	Literature and Rhetoric Totals	1998	171	1.74%

Collection Analysis (by 10s)

	The Hundreds Divisions	Average Age	Items	% of Collection
900	Geography and History	2006	18	0.18%
910	Geography and Travel	2004	36	0.37%
920	Biography, Genealogy, Insignia	2009	18	0.18%
930	History of Ancient World	2006	80	0.82%
940	General History of Europe	2005	137	1.40%
950	General History of Asia	2004	66	0.67%
960	General History of Africa	2005	24	0.24%
970	General History of North America	2005	338	3.44%
980	General History of South America	2009	7	0.07%
990	General History of Other Areas	2003	2	0.02%
	Geography and History Totals	2005	726	7.40%

Additional Category Listings

General Fiction	1999	4836	49.28%
Reference	1999	360	3.67%
Biography	2003	842	8.58%
Professional	1997	17	0.17%
Story Collection	n/a	0	0.00%
Paperback	n/a	0	0.00%
Easy	1992	256	2.61%
Additional Category Listings Totals	1999	6311	64.31%

Totals	2001	9814

Balanced Dewey Comparisons

	Hundreds Divisions	Avg Age	Items	% of Collection	Follett Bal. Dewey	Difference
000	Generalities	2008	72	0.73%	1.00%	-0.27%
100	Philosophy and Psychology	2008	40	0.41%	1.00%	-0.59%
200	Religion	2001	90	0.92%	1.00%	-0.08%
300	Social Sciences	2002	487	4.96%	11.00%	-6.04%
400	Language	1999	28	0.29%	0.50%	-0.21%
500	Natural Sciences/Mathematics	2003	812	8.27%	11.00%	-2.73%
600	Technology	2006	423	4.31%	8.00%	-3.69%
700	The Arts	2006	654	6.66%	6.00%	0.66%
800	Literature and Rhetoric	1998	171	1.74%	4.00%	-2.26%
900	Geography and History	2005	726	7.40%	12.00%	-4.60%

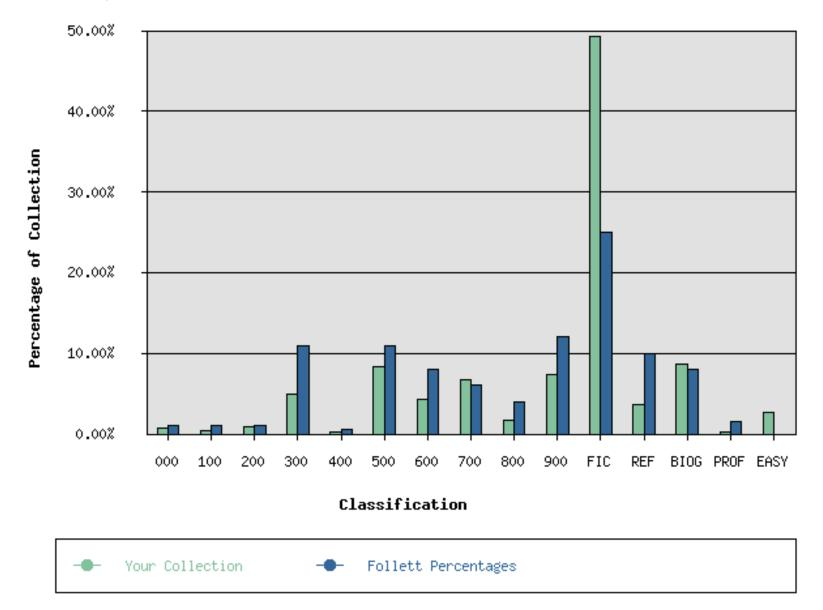
Additional Category Listings

General Fiction	1999	4836	49.28%	25.00%	24.28%
Reference	1999	360	3.67%	10.00%	-6.33%
Biography	2003	842	8.58%	8.00%	0.58%
Professional	1997	17	0.17%	1.50%	-1.33%
Story Collection	n/a	0	0.00%	n/a	n/a
Paperback	n/a	0	0.00%	n/a	n/a
Easy	1992	256	2.61%	0.00%	2.61%

Totals

2001 9814

Balanced Dewey Comparisons

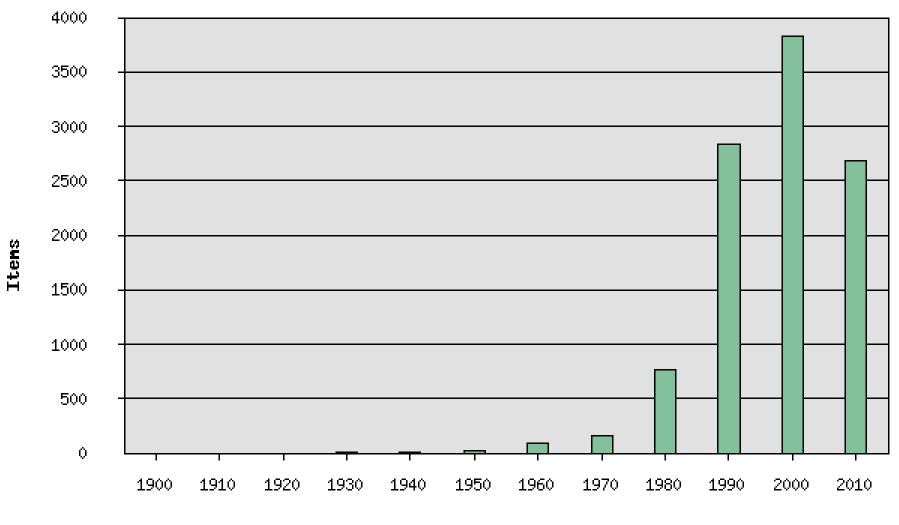


Collection By Year

Decade	# of Books	
1900	0	
1910	0	
1920	0	
1930	7	
1940	12	
1950	24	
1960	92	
1970	155	
1980	763	
1990	2839	
2000	3827	
2010	2680	
No year given/out of range	41	
Total	10440	

Prepared By : Robin Coutras 31-Aug-2015 14:11:46

Collection By Year

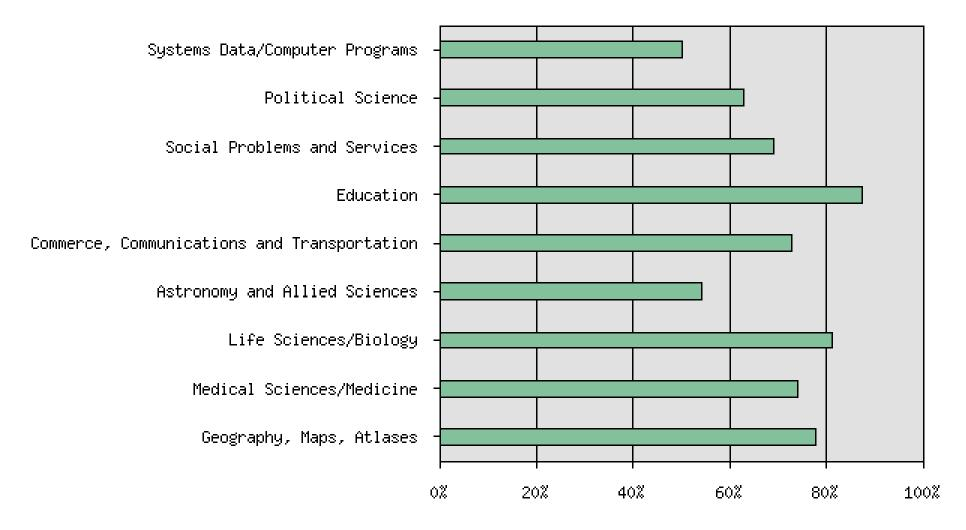


Decade

Age Sensitivity

Dewey Ranges	Acceptable Age (Years)	Items In Collection		Aged
003-007 Systems Data/Computer Programs	3	2	1	50.00%
320-329 Political Science	5	43	27	62.79%
361-369 Social Problems and Services	5	52	36	69.23%
370-379 Education	5	16	14	87.50%
380-389 Commerce, Communications and Transporta	tion 5	11	8	72.73%
520-529 Astronomy and Allied Sciences	5	70	38	54.29%
570-579 Life Sciences/Biology	5	117	95	81.20%
610-619 Medical Sciences/Medicine	5	135	100	74.07%
910-919 Geography, Maps, Atlases	5	36	28	77.78%

Age Sensitivity



Percent of Collection Beyond Age Range

The Hundred Divisions (Summary)

000 Generalities

- 010 Bibliography
- 020 Library and Information Sciences
- 030 General Encyclopedic Works
- 040 n/a
- 050 General Serial Publications
- 060 General Organizations and Museology
- 070 News Media, Journalism, Publishing
- 080 General Collections
- 090 Manuscripts and Rare Books

100 Philosophy and Psychology

- 110 Metaphysics
- 120 Epistemology, Causation, Humankind
- 130 Paranormal Phenomena
- 140 Specific Philosophical Schools
- 150 Psychology
- 160 Logic
- 170 Ethics
- 180 Ancient, Medieval, Oriental Philosophy
- 190 Modern Western Philosophy

200 Religion

- 210 Philosophy and Theory of Religion
- 220 Bible
- 230 Christianity/Christian Theology
- 240 Christian Moral & Devotional Theology
- 250 Christian Orders & Local Church
- 260 Social and Ecclesiastical Theology
- 270 History of Christianity
- 280 Christian Denominations & Sects
- 290 Comparative and Other Religions

300 Social Sciences

- 310 Collections of General Statistics
- 320 Political Science
- 330 Economics
- 340 Law
- 350 Public Admin and Military Science
- 360 Social Problems and Services
- 370 Education
- 380 Commerce, Commun., Transportation
- 390 Customs, Etiquette, Folklore

400 Language

410 Linguistics

TitleWise Collection Analysis

www.titlewave.com

- 420 English and Old English
- 430 Germanic Languages, German
- 440 Romance Languages, French
- 450 Italian, Romanian, Rhaeto-Romanic
- 460 Spanish and Portuguese Languages
- 470 Italic Languages, Latin
- 480 Hellenic Languages, Classical Greek
- 490 Other Languages

500 Natural Sciences/Mathematics

- 510 Mathematics
- 520 Astronomy and Allied Sciences
- 530 Physics
- 540 Chemistry and Allied Sciences
- 550 Earth Sciences
- 560 Paleontology, Paleozoology570 Life Sciences, Biology
- 570 Life Science 580 Plants
- 590 Animals

600 Technology

- 610 Medical Sciences, Medicine
- 620 Engineering and Allied Operations
- 630 Agriculture
- 640 Home Economics and Family Living
- 650 Management Auxiliary Services
- 660 Chemical Engineering
- 670 Manufacturing
- 680 Manufacture for Specific Uses
- 690 Buildings

700 The Arts

- 710 Civic and Landscape Art
- 720 Architecture
- 730 Plastic Arts, Sculpture
- 740 Drawing and Decorative Arts
- 750 Painting and Paintings
- 760 Graphic Arts, Print Making
- 770 Photography and Photographs
- 780 Music
- 790 Recreational and Performing Arts

800 Literature and Rhetoric

- 810 American Literature in English
- 820 English and Old English Literatures
- 830 Literatures of Germanic Languages
- 840 Literatures of Romance Languages
- 850 Italian, Romanian, Rhaeto-Romanic
- 860 Spanish and Portuguese Literatures
- 870 Italic Literatures, Latin
- 880 Hellenic Literatures, Classical Greek
- 890 Literatures of Other Languages

900 Geography and History

- 910 Geography and Travel
- 920 Biography, Genealogy, Insignia
- 930 History of Ancient World
- 940 General History of Europe
- 950 General History of Asia
- 960 General History of Africa
- 970 General History of North America

15

980 General History of South America990 General History of Other Areas